HYDRAULIC STEERING FOR OUTBOARD MOTORS

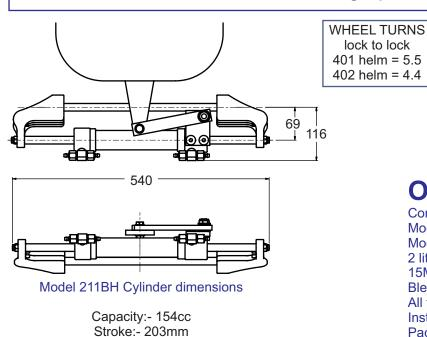


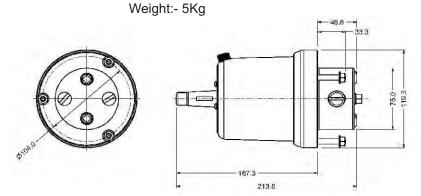


OBKIT1

For Outboards up to single 300HP or dual outboards Counter-rotating up to 600HP total

lock to lock





Model 401 and 402 Helm pump dimensions

Model 401 Capacity:-28cc/rev Model 402 Capacity:-35cc/rev

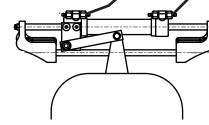
In-built Lock valve

Maximum working pressure:- 1000psi Absolute maximum pressure:- 1500psi

Weight: - 5Kg

See also optional helm choices for front-mount and tilting helms for this kit

OBKIT1 Complete Kit comprises:-Model 401 Helm Model 211BH cylinder 2 litres ULTRA-15 fluid 15Mtrs 3/8" OD Nylon tubing Bleeding Kit All fittings Installation Manual



Packed weight 15Kg

SIMPLE INSTALLATION TO ANY OUTBOARD** See steering circuits for multiple outboards and catamaran installation options.

**For some model Honda and other 4-strokes the 211BH-Honda version is required to avoid interference on motor cowling.

